# "450 SERIES" ALUMINUM STOREFRONT SYSTEM

## LARGE MISSILE & SMALL MISSILE IMPACT ● +45 / -63

# FL #46902.1

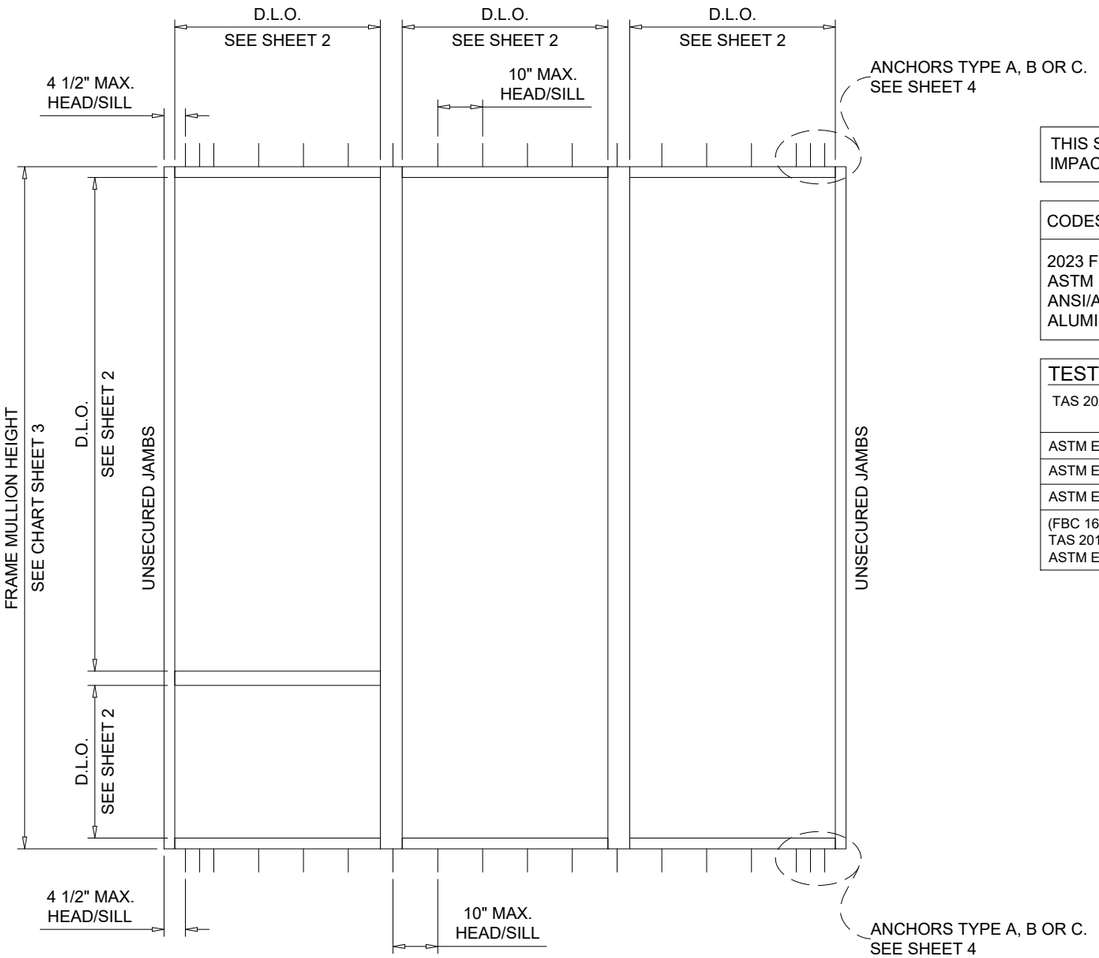


THIS SYSTEM IS RATED FOR LARGE & SMALL MISSILE IMPACT RESISTANT

CODES / STANDARDS USED:

2023 FLORIDA BUILDING CODE (FBC), 8TH EDITION
ASTM E1300-16
ANSI/AF&PA NDS-2015 FOR WOOD CONSTRUCTION
ALUMINUM DESIGN MANUAL, ADM1-2020

TESTS PERFORMED:

| | |
|---|---|
| TAS 202 | AIR INFILTRATION, WATER PENETRATION, STRUCTURAL |
| ASTM E283 | AIR INFILTRATION LEAKAGE |
| ASTM E331 | WATER PENETRATION |
| ASTM E330 | UNIFORM STATIC AIR PRESS. (STRUCTURAL) |
| (FBC 1626.2 , HVHZ) TAS 201 & 203 ASTM E1886/E1996 | LARGE MISSILE IMPACT & CYCLIC LEVEL D |

THIS PRODUCT HAS BEEN DESIGNED AND TESTED TO COMPLY WITH THE REQUIREMENTS OF THE FLORIDA BUILDING CODE 8TH EDITION (2023) INCLUDING HIGH VELOCITY HURRICANE ZONE (HVHZ).

WOOD BUCKS BY OTHERS, MUST BE ANCHORED PROPERLY TO TRANSFER LOADS TO THE STRUCTURE.

ANCHORS SHALL BE AS LISTED, SPACED AS SHOWN ON DETAILS, ANCHORS EMBEDMENT TO BASE MATERIAL SHALL BE BEYOND WALL DRESSING OR STUCCO.

ANCHORING OR LOADING CONDITIONS NOT SHOWN IN THESE DETAILS ARE NOT PART OF THIS APPROVAL.

A LOAD DURATION INCREASE IN ALLOWABLE STRESS IS USED IN DESIGN OF ANCHORS INTO WOOD ONLY.

MATERIALS INCLUDING BUT NOT LIMITED TO STEEL/METAL SCREWS, THAT COME INTO CONTACT WITH OTHER DISSIMILAR MATERIALS SHALL MEET THE REQUIREMENTS OF 2023 FLORIDA BLDG. CODE SECTION 2003.8.4.

## INSTRUCTIONS:

USE CHARTS AS FOLLOWS.

**STEP 1** DETERMINE DESIGN WIND LOAD REQUIREMENT BASED ON WIND VELOCITY, BLDG. HEIGHT, WIND ZONE USING APPLICABLE ASCE 7 STANDARD.

**STEP 2** SEE CHARTS ON SHEETS 2 FOR DESIGN LOAD CAPACITY OF DESIRED GLASS SIZE BASED ON APPLICABLE WIND DURATION.

**STEP 3** CHECK MULLION CAPACITY FOR A GIVEN SPACING AND HEIGHT USING CHARTS ON SHEETS 3, THE CAPACITY SHOULD EXCEED THE DESIGN LOAD.

**STEP 4** USING CHART ON SHEET 4, SELECT ANCHOR OPTION WITH DESIGN RATING MORE THAN DESIGN LOAD SPECIFIED IN STEP 1 ABOVE.

**STEP 5** THE LOWEST VALUE RESULTING FROM STEPS 2, 3 AND 4 SHALL APPLY TO ENTIRE SYSTEM.

REVISIONS:

| NO. | DATE: | DESCRIPTION: |
|---|---|---|
| | | |

ENGINEER:
STANTON ENGINEERING, INC.
2101 CORPORATE BLVD. SUITE #115
BOCA RATON, FL 33431
561-994-0066
CERTIFICATE OF AUTHORIZATION #30005316
STATE OF FLORIDA
PROFESSIONAL ENGINEER
ROBERT STANTON
P.E. #69316

CHAMPION GLASS INC
4720 NW 15TH AVENUE, UNIT 4A,
FT. LAUDERDALE, FL. 33309
954-564-3435 · CHAMPION-GLASS.NET

PRODUCT:
"450 SERIES"
ALUM. STOREFRONT SYSTEM
(L.M.I. & S.M.I.)

PRODUCT APPROVAL #:
FL #46902.1

SCALE: NOTED

DATE: 06/27/2024

DWG NO.: CHGL-450 SF-2024

SHEET No:
01 OF 08

| GLASS LOAD CAPACITY - PSF | | | | | |
|---|---|---|---|---|---|
| NOMINAL DIMS. | | GLASS 'A' | | GLASS 'B' | |
| D.L.O. WIDTH | D.L.O. HEIGHT | EXT. (+) | INT. (-) | EXT. (+) | INT. (-) |
| 20" | 68" | 45 | 63 | 45 | 63 |
| 26" | | 45 | 63 | 45 | 63 |
| 32" | | 45 | 63 | 45 | 63 |
| 38" | | 45 | 63 | 45 | 63 |
| 44" | | 45 | 63 | 45 | 63 |
| 50" | | 45 | 63 | 45 | 63 |
| 56" | | 45 | 63 | 45 | 63 |
| 62" | | 45 | 63 | 45 | 63 |
| 68" | | 45 | 63 | 45 | 63 |
| 20" | 74" | 45 | 63 | 45 | 63 |
| 26" | | 45 | 63 | 45 | 63 |
| 32" | | 45 | 63 | 45 | 63 |
| 38" | | 45 | 63 | 45 | 63 |
| 44" | | 45 | 63 | 45 | 63 |
| 50" | | 45 | 63 | 45 | 63 |
| 56" | | 45 | 63 | 45 | 63 |
| 62" | | 45 | 63 | 45 | 63 |
| 20" | 80" | 45 | 63 | 45 | 63 |
| 26" | | 45 | 63 | 45 | 63 |
| 32" | | 45 | 63 | 45 | 63 |
| 38" | | 45 | 63 | 45 | 63 |
| 44" | | 45 | 63 | 45 | 63 |
| 50" | | 45 | 63 | 45 | 63 |
| 56" | | 45 | 63 | 45 | 63 |
| 20" | 86" | 45 | 63 | 45 | 63 |
| 26" | | 45 | 63 | 45 | 63 |
| 32" | | 45 | 63 | 45 | 63 |
| 38" | | 45 | 63 | 45 | 63 |
| 44" | | 45 | 63 | 45 | 63 |
| 50" | | 45 | 63 | 45 | 63 |
| 20" | 92" | 45 | 63 | 45 | 63 |
| 26" | | 45 | 63 | 45 | 63 |
| 32" | | 45 | 63 | 45 | 63 |
| 38" | | 45 | 63 | 45 | 63 |
| 44" | | 45 | 63 | 45 | 63 |
| 50" | | 45 | 63 | 45 | 63 |

| GLASS LOAD CAPACITY - PSF | | | | | |
|---|---|---|---|---|---|
| NOMINAL DIMS. | | GLASS 'A' | | GLASS 'B' | |
| D.L.O. WIDTH | D.L.O. HEIGHT | EXT. (+) | INT. (-) | EXT. (+) | INT. (-) |
| 20" | 98" | 45 | 63 | 45 | 63 |
| 26" | | 45 | 63 | 45 | 63 |
| 32" | | 45 | 63 | 45 | 63 |
| 38" | | 45 | 63 | 45 | 63 |
| 44" | | 45 | 63 | 45 | 63 |
| 20" | 104" | 45 | 63 | 45 | 63 |
| 26" | | 45 | 63 | 45 | 63 |
| 32" | | 45 | 63 | 45 | 63 |
| 38" | | 45 | 63 | 45 | 63 |
| 44" | | 45 | 63 | 45 | 63 |
| 20" | 110" | 45 | 63 | 45 | 63 |
| 26" | | 45 | 63 | 45 | 63 |
| 32" | | 45 | 63 | 45 | 63 |
| 38" | | 45 | 63 | 45 | 63 |
| 20" | 116" | 45 | 63 | 45 | 63 |
| 26" | | 45 | 63 | 45 | 63 |
| 32" | | 45 | 63 | 45 | 63 |
| 38" | | 45 | 63 | 45 | 63 |
| 20" | 122" | 45 | 63 | 45 | 63 |
| 26" | | 45 | 63 | 45 | 63 |
| 32" | | 45 | 63 | 45 | 63 |
| 38" | | 45 | 63 | 45 | 63 |
| 20" | 128" | 45 | 63 | 45 | 63 |
| 26" | | 45 | 63 | 45 | 63 |
| 32" | | 45 | 63 | 45 | 63 |
| 20" | 134" | 45 | 63 | 45 | 63 |
| 26" | | 45 | 63 | 45 | 63 |
| 32" | | 45 | 63 | 45 | 63 |
| 20" | 140" | 45 | 63 | 45 | 63 |
| 26" | | 45 | 63 | 45 | 63 |
| 32" | | 45 | 63 | 45 | 63 |

NOTE:
GLASS CAPACITIES ON THIS SHEET ARE BASED ON ASTM E1300-02 (3 SEC. GUSTS).

NOTE:
TESTED GLASS SIZE = 44-7/16" X104-1/4" = 32.2 SQ. FT.;
ALTERNATE GLASS SIZES ACCEPTABLE SO LONG AS PROJECT AREA OF GLASS (SQ. FT.) DOES NOT EXCEED TESTED AREA OF GLASS (SQ. FT.)

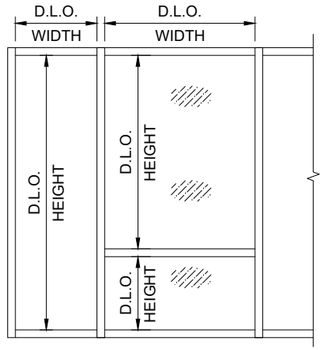


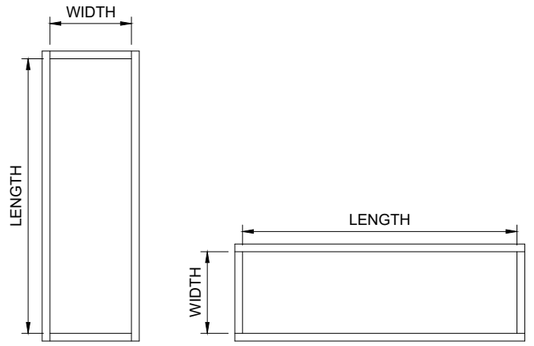


NOTE:
WIDTH AND LEGTH DIMENSIONS CAN BE ORIENTED VERTICALLY OR HORIZONTALLY AS SHOWN ABOVE.

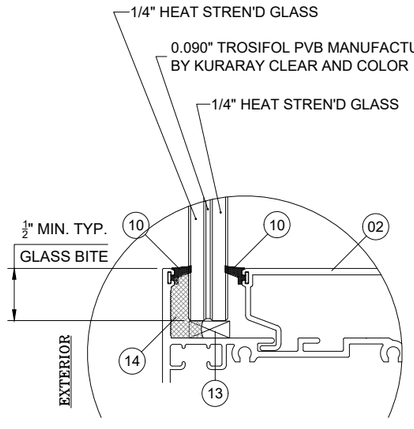


GLASS TYPE 'A'
IMPACT "LAMINATED" GLASS

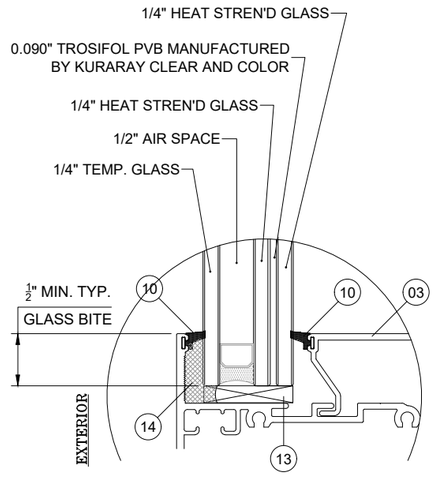


GLASS TYPE 'B'
IMPACT "LAMINATED INSULATED" GLASS

| REVISIONS: | | |
|---|---|---|
| NO. | DATE: | DESCRIPTION: |
| | | |

ENGINEER:
STANTON ENGINEERING, INC.
2100 CORPORATE BLVD. NW, SUITE #115
BOCA RATON, FL 33431
561-395-8116
STANTON ENGINEERING, INC. CERTIFICATE OF AUTHORIZATION #30003316
STATE OF FLORIDA
REGISTERED
RICHARD ALAN STANTON
No. 69316
PROFESSIONAL ENGINEER
P.E. #69316

CHAMPION GLASS INC
4720 NW 15TH AVENUE, UNIT 4A,
FT. LAUDERDALE, FL. 33309
954-564-3435 · CHAMPION-GLASS.NET

PRODUCT:
"450 SERIES"
ALUM. STOREFRONT SYSTEM
(L.M.I. & S.M.I.)

PRODUCT APPROVAL #:
FL #46902.1

SCALE: NOTED
DATE: 06/27/2024
DWG NO.: CHGL-450 SF-2024
SHEET No: 02 OF 08

| JAMB LOAD CAPACITY - PSF | | | |
|---|---|---|---|
| NOMINAL DIMS. | | JAMB 'J1' | |
| WIDTH (W) | FRAME HEIGHT | EXT.(+) | INT.(-) |
| 30" | 78" | 45 | 63 |
| 36" | | 45 | 63 |
| 42" | | 45 | 63 |
| 48" | | 45 | 63 |
| 54" | | 45 | 63 |
| 60" | | 45 | 63 |
| 66" | | 45 | 63 |
| 72" | | 45 | 63 |
| 30" | 84" | 45 | 63 |
| 36" | | 45 | 63 |
| 42" | | 45 | 63 |
| 48" | | 45 | 63 |
| 54" | | 45 | 63 |
| 60" | | 45 | 63 |
| 66" | | 45 | 63 |
| 72" | | 45 | 63 |
| 30" | 96" | 45 | 63 |
| 36" | | 45 | 63 |
| 42" | | 45 | 63 |
| 48" | | 45 | 63 |
| 54" | | 45 | 63 |
| 60" | | 45 | 63 |
| 66" | | 45 | 63 |
| 72" | | 45 | 63 |
| 30" | 102" | 45 | 63 |
| 36" | | 45 | 63 |
| 42" | | 45 | 63 |
| 48" | | 45 | 63 |
| 54" | | 45 | 63 |
| 60" | | 45 | 63 |
| 66" | | 45 | 63 |
| 24" | 108" | 45 | 63 |
| 30" | | 45 | 63 |
| 36" | | 45 | 63 |
| 42" | | 45 | 63 |
| 48" | | 45 | 63 |
| 54" | | 45 | 63 |
| 60" | | 45 | 63 |

| JAMB LOAD CAPACITY - PSF | | | |
|---|---|---|---|
| NOMINAL DIMS. | | JAMB 'J1' | |
| WIDTH (W) | FRAME HEIGHT | EXT.(+) | INT.(-) |
| 24" | 114" | 45 | 63 |
| 30" | | 45 | 63 |
| 36" | | 45 | 63 |
| 42" | | 45 | 63 |
| 48" | | 45 | 63 |
| 54" | | 45 | 61 |
| 60" | | 45 | 55 |
| 24" | 120" | 45 | 63 |
| 30" | | 45 | 63 |
| 36" | | 45 | 63 |
| 42" | | 45 | 63 |
| 48" | | 45 | 59 |
| 54" | | 45 | 53 |
| 24" | 126" | 45 | 63 |
| 30" | | 45 | 63 |
| 36" | | 45 | 63 |
| 42" | | 45 | 58 |
| 48" | | 45 | 51 |
| 54" | | 45 | 45 |
| 24" | 132" | 45 | 63 |
| 30" | | 45 | 63 |
| 36" | | 45 | 59 |
| 42" | | 45 | 50 |
| 48" | | 44 | 44 |
| 24" | 138" | 45 | 63 |
| 30" | | 45 | 62 |
| 36" | | 45 | 52 |
| 42" | | 45 | 45 |
| 48" | | 39 | 39 |
| 24" | 144" | 45 | 63 |
| 30" | | 45 | 55 |
| 36" | | 45 | 46 |
| 42" | | 45 | 39 |
| 48" | | 34 | 34 |

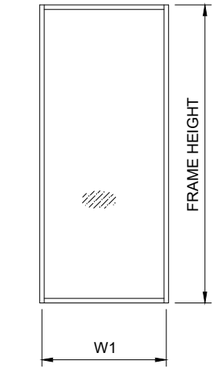


WIDTH (W) = W1 (JAMB)

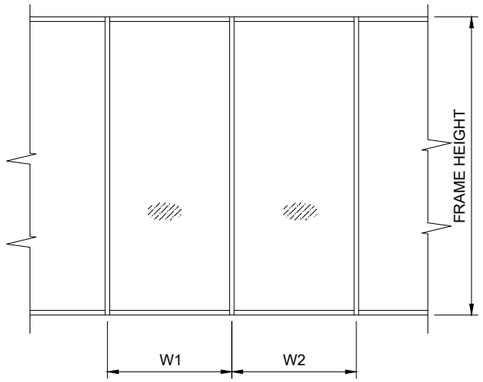


WIDTH (W) = $\frac{W1 + W2}{2}$

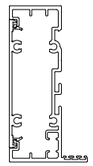

JAMB

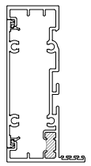

JAMB

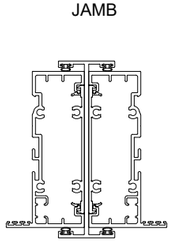

MULLION

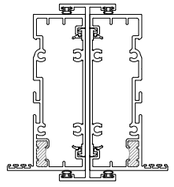

MULLION

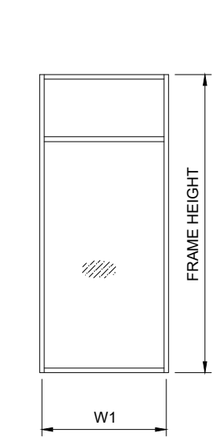


WIDTH (W) = W1 (JAMB)

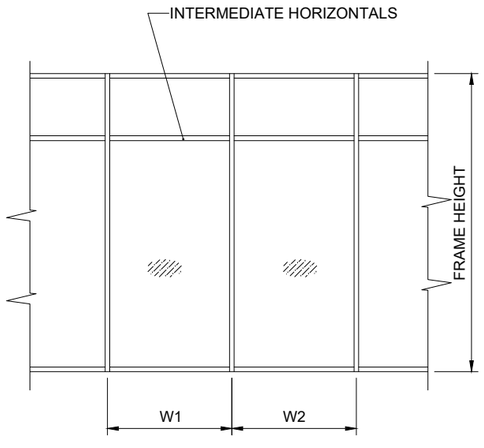


WIDTH (W) = $\frac{W1 + W2}{2}$

| MULLION LOAD CAPACITY - PSF | | | |
|---|---|---|---|
| NOMINAL DIMS. | | MULLION 'M1' | |
| WIDTH (W) | FRAME HEIGHT | EXT.(+) | INT.(-) |
| 30" | 78" | 45 | 63 |
| 36" | | 45 | 63 |
| 42" | | 45 | 63 |
| 48" | | 45 | 63 |
| 54" | | 45 | 63 |
| 60" | | 45 | 63 |
| 66" | | 45 | 63 |
| 72" | | 45 | 63 |
| 30" | 84" | 45 | 63 |
| 36" | | 45 | 63 |
| 42" | | 45 | 63 |
| 48" | | 45 | 63 |
| 54" | | 45 | 63 |
| 60" | | 45 | 63 |
| 66" | | 45 | 63 |
| 72" | | 45 | 63 |
| 30" | 96" | 45 | 63 |
| 36" | | 45 | 63 |
| 42" | | 45 | 63 |
| 48" | | 45 | 63 |
| 54" | | 45 | 63 |
| 60" | | 45 | 63 |
| 66" | | 45 | 63 |
| 72" | | 45 | 63 |
| 30" | 102" | 45 | 63 |
| 36" | | 45 | 63 |
| 42" | | 45 | 63 |
| 48" | | 45 | 63 |
| 54" | | 45 | 63 |
| 60" | | 45 | 63 |
| 66" | | 45 | 63 |
| 24" | 108" | 45 | 63 |
| 30" | | 45 | 63 |
| 36" | | 45 | 63 |
| 42" | | 45 | 63 |
| 48" | | 45 | 63 |
| 54" | | 45 | 63 |
| 60" | | 45 | 63 |

| MULLION LOAD CAPACITY - PSF | | | |
|---|---|---|---|
| NOMINAL DIMS. | | MULLION 'M1' | |
| WIDTH (W) | FRAME HEIGHT | EXT.(+) | INT.(-) |
| 24" | 114" | 45 | 63 |
| 30" | | 45 | 63 |
| 36" | | 45 | 63 |
| 42" | | 45 | 63 |
| 48" | | 45 | 63 |
| 54" | | 45 | 63 |
| 60" | | 45 | 63 |
| 24" | 120" | 45 | 63 |
| 30" | | 45 | 63 |
| 36" | | 45 | 63 |
| 42" | | 45 | 63 |
| 48" | | 45 | 63 |
| 54" | | 45 | 63 |
| 24" | 126" | 45 | 63 |
| 30" | | 45 | 63 |
| 36" | | 45 | 63 |
| 42" | | 45 | 63 |
| 48" | | 45 | 63 |
| 54" | | 45 | 63 |
| 24" | 132" | 45 | 63 |
| 30" | | 45 | 63 |
| 36" | | 45 | 63 |
| 42" | | 45 | 63 |
| 48" | | 45 | 63 |
| 24" | 138" | 45 | 63 |
| 30" | | 45 | 63 |
| 36" | | 45 | 63 |
| 42" | | 45 | 63 |
| 48" | | 45 | 55.8 |
| 24" | 144" | 45 | 63 |
| 30" | | 45 | 63 |
| 36" | | 45 | 63 |
| 42" | | 45 | 56 |
| 48" | | 45 | 48.9 |

REVISIONS:

| NO. | DATE: | DESCRIPTION: |
|---|---|---|
| 1 | | |
| 2 | | |
| 3 | | |
| 4 | | |
| 5 | | |

ENGINEER:
STANTON ENGINEERING, INC.
2100 CORPORATE BLVD. NW, SUITE #115
BOCA RATON, FLORIDA 33431
561-994-5686
STANTON ENGINEERING, INC. CERTIFICATE OF AUTHORIZATION #30003316
STATE OF FLORIDA
PROFESSIONAL ENGINEER
STANTON SCHUSTER, P.E. #69316


CHAMPION GLASS INC
4720 NW 15TH AVENUE, UNIT 4A,
FT. LAUDERDALE, FL. 33309
954-564-3435 - CHAMPION-GLASS.NET


PRODUCT:
"450 SERIES"
ALUM. STOREFRONT SYSTEM
(L.M.I. & S.M.I.)

PRODUCT APPROVAL #:
FL #46902.1

SCALE: NOTED

DATE: 06/27/2024

DWG NO.: CHGL-450 SF-2024

SHEET No:
03 OF 08

## MULLION LOAD CAPACITY - PSF

| NOMINAL DIMS. | | ANCHORS TYPES | | | |
|---|---|---|---|---|---|
| WIDTH (W) | FRAME HEIGHT | 'A2' | 'AA2' | 'B2' | 'C2' |
| 24" | 78" | 63 | 63 | 63 | 63 |
| 30" | | 63 | 63 | 63 | 63 |
| 36" | | 63 | 63 | 63 | 63 |
| 42" | | 52.2 | 63 | 63 | 63 |
| 48" | | 54.5 | 63 | 63 | 63 |
| 54" | | 48.4 | 58 | 63 | 63 |
| 60" | | 43.6 | 52.2 | 63 | 63 |
| 66" | | 39.6 | 47.4 | 63 | 63 |
| 72" | | 36.3 | 43.5 | 63 | 61.9 |
| 24" | 84" | 63 | 63 | 63 | 63 |
| 30" | | 63 | 63 | 63 | 63 |
| 36" | | 63 | 63 | 63 | 63 |
| 42" | | 57.8 | 63 | 63 | 63 |
| 48" | | 50.6 | 56.5 | 63 | 63 |
| 54" | | 45 | 50.3 | 63 | 63 |
| 60" | | 40.5 | 45.2 | 63 | 63 |
| 66" | | 36.8 | 41.1 | 63 | 58.6 |
| 72" | | 33.7 | 37.7 | 63 | 53.7 |
| 24" | 90" | 63 | 63 | 63 | 63 |
| 30" | | 63 | 63 | 63 | 63 |
| 36" | | 62.9 | 63 | 63 | 63 |
| 42" | | 53.9 | 63 | 63 | 63 |
| 48" | | 47.2 | 56.5 | 63 | 63 |
| 54" | | 42 | 50.3 | 63 | 63 |
| 60" | | 37.8 | 45.2 | 63 | 63 |
| 66" | | 34.3 | 41.1 | 63 | 58.6 |
| 72" | | 31.5 | 37.7 | 63 | 53.7 |
| 24" | 96" | 63 | 63 | 63 | 63 |
| 30" | | 63 | 63 | 63 | 63 |
| 36" | | 59 | 63 | 63 | 63 |
| 42" | | 50.6 | 60.6 | 63 | 63 |
| 48" | | 44.3 | 53 | 63 | 63 |
| 54" | | 39.9 | 47.1 | 63 | 63 |
| 60" | | 35.4 | 42.4 | 63 | 60.4 |
| 66" | | 32.2 | 38.5 | 63 | 54.9 |
| 72" | | 29.5 | 35.3 | 63 | 50.3 |
| 24" | 102" | 63 | 63 | 63 | 63 |
| 30" | | 63 | 63 | 63 | 63 |
| 36" | | 55.5 | 63 | 63 | 63 |
| 42" | | 47.6 | 57 | 63 | 63 |
| 48" | | 41.6 | 49.9 | 63 | 63 |
| 54" | | 37 | 44.3 | 63 | 63 |
| 60" | | 33.3 | 39.9 | 63 | 56.8 |
| 66" | | 30.3 | 36.3 | 63 | 51.7 |
| 24" | 108" | 63 | 63 | 63 | 63 |
| 30" | | 62.9 | 63 | 63 | 63 |
| 36" | | 52.4 | 62.8 | 63 | 63 |
| 42" | | 45 | 53.8 | 63 | 63 |
| 48" | | 39.3 | 47.1 | 63 | 63 |
| 54" | | 35 | 41.9 | 63 | 59.7 |
| 60" | | 31.5 | 37.7 | 63 | 53.7 |

## MULLION LOAD CAPACITY - PSF

| NOMINAL DIMS. | | ANCHORS TYPES | | | |
|---|---|---|---|---|---|
| WIDTH (W) | FRAME HEIGHT | 'A2' | 'AA2' | 'B2' | 'C2' |
| 24" | 114" | 63 | 63 | 63 | 63 |
| 30" | | 59.6 | 63 | 63 | 63 |
| 36" | | 49.7 | 59.5 | 63 | 63 |
| 42" | | 42.6 | 51 | 63 | 63 |
| 48" | | 37.3 | 44.6 | 63 | 63 |
| 54" | | 33.1 | 39.7 | 63 | 56.5 |
| 60" | | 29.8 | 35.7 | 63 | 50.9 |
| 24" | 120" | 63 | 63 | 63 | 63 |
| 30" | | 56.6 | 63 | 63 | 63 |
| 36" | | 47.2 | 56.5 | 63 | 63 |
| 42" | | 40.5 | 48.5 | 63 | 63 |
| 48" | | 35.4 | 42.4 | 63 | 60.4 |
| 54" | | 31.5 | 37.7 | 63 | 53.7 |
| 24" | 126" | 63 | 63 | 63 | 63 |
| 30" | | 53.9 | 63 | 63 | 63 |
| 36" | | 45 | 53.8 | 63 | 63 |
| 42" | | 38.5 | 46.1 | 63 | 63 |
| 48" | | 33.7 | 40.4 | 63 | 57.5 |
| 54" | | 30 | 35.9 | 63 | 51.1 |
| 24" | 132" | 63 | 63 | 63 | 63 |
| 30" | | 51.5 | 61.7 | 63 | 63 |
| 36" | | 24.9 | 51.4 | 63 | 63 |
| 42" | | 36.8 | 44.1 | 63 | 62.8 |
| 48" | | 32.2 | 38.5 | 63 | 54.9 |
| 24" | 138" | 61.6 | 63 | 63 | 63 |
| 30" | | 49.3 | 59 | 63 | 63 |
| 36" | | 41 | 49.2 | 63 | 63 |
| 42" | | 35.2 | 42.1 | 63 | 60 |
| 48" | | 30.8 | 36.9 | 63 | 52.5 |
| 24" | 144" | 59 | 63 | 63 | 63 |
| 30" | | 47.2 | 56.5 | 63 | 63 |
| 36" | | 39.3 | 47.1 | 63 | 63 |
| 42" | | 33.7 | 40.4 | 63 | 57.5 |
| 48" | | 29.5 | 35.3 | 63 | 50.3 |

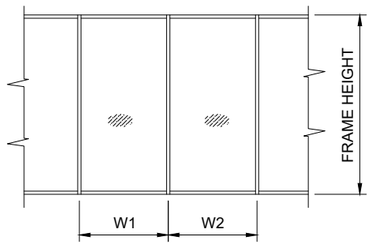


$$\text{WIDTH (W)} = \frac{W1 + W2}{2}$$

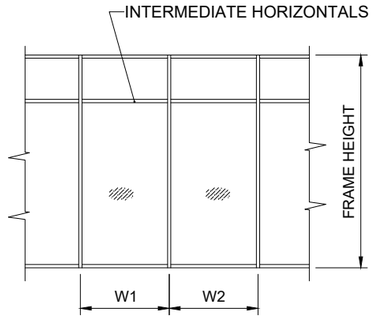


$$\text{WIDTH (W)} = \frac{W1 + W2}{2}$$

NOTE:
ALTERNATE ANCHOR TYPES/ CONDITIONS SHALL BE DESIGNED BY A FLORIDA LICENSED ENGINEER FOR PROJECT SPECIFIC DESIGN CRITERIA BASED ON SEALANT MANUFACTURERS' TECHNICAL DATA.

WOOD BUCKS AND METAL STRUCTURES, NOT BY CHAMPION GLASS, MUST SUPPORT LOADS IMPOSED BY GLAZING SYSTEM AND TRANSFER THEM TO THE BUILDING STRUCTURE. FRAME BITE INSIDE RECEPTORS MIN. $\frac{7}{16}$".

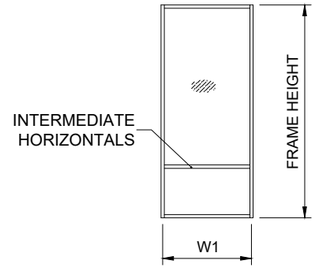


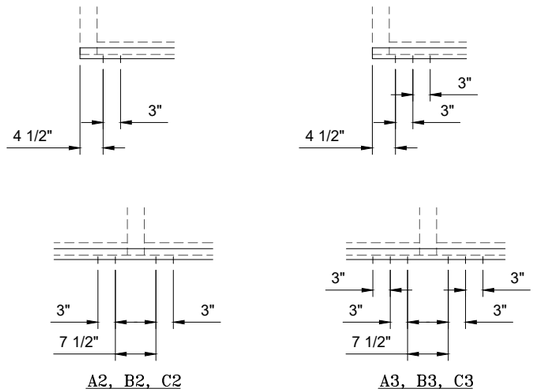


## TYPICAL ANCHORS: SEE ELEV. FOR SPACING

TYPE 'A' 1/4" ITW TAPCONS OR DEWALT ULTRACON+
INTO 2BY WOOD BUCKS OR WOOD STRUCTURES
(NO. 2 SOUTHERN YELLOW PINE)
1-1/2" MIN. PENETRATION INTO WOOD

TYPE 'AA' 1/4" ITW TAPCONS OR DEWALT ULTRACON+
DIRECTLY INTO CBS (GROUT FILLED OR HOLLOW)
1-3/4" MIN. EMBEDMENT
OR

THRU 1BY WOOD BUCKS INTO CBS
1-1/4" MIN. EMBED INTO HOLLOW BLOCK
1-3/4" MIN. EMBED INTO GROUT FILLED BLOCK

TYPE 'B' 1/4" ITW TAPCONS OR DEWALT ULTRACON+
DIRECTLY INTO 3000 PSI MIN. CONCRETE
1-3/4" MIN. EMBED INTO CONC.

OR

THRU 1BY WOOD BUCKS INTO CONC.
1-3/4" MIN. EMBED INTO CONCRETE

TYPE 'C' #14 SMS OR 1/4" SELF DRILLING SCREWS
INTO METAL STRUCTURES (STEEL OR ALUMINUM)
MIN. (3) THREADS THROUGH METAL THICKNESS
STEEL : 18 GA MIN.
ALUMINUM : .080" THICK, 6063-T6 MIN.

TYPICAL ANCHOR EDGE DISTANCE
INTO CONCRETE AND MASONRY = 2-1/2" MIN.
INTO WOOD STRUCTURE = 1" MIN.
INTO METAL STRUCTURE = 1/2" MIN.

REVISIONS:
NO. | DATE: | DESCRIPTION:

ENGINEER:
STANTON ENGINEERING, INC.
2100 CORPORATE BLVD. NW, SUITE #115
BOCA RATON, FLORIDA 33431
561-939-7116
CERTIFICATE OF AUTHORIZATION #30003670
STATE OF FLORIDA
REGISTERED
CHRISTOPHER STANTON
PROFESSIONAL ENGINEER
#69330
DATE: 06/27/2024

CHAMPION GLASS INC
4720 NW 15TH AVENUE, UNIT 4A,
FT. LAUDERDALE, FL. 33309
954-564-3435 · CHAMPION-GLASS.NET

PRODUCT:
"450 SERIES"
ALUM. STOREFRONT SYSTEM
(L.M.I. & S.M.I.)

PRODUCT APPROVAL #:
FL #46902.1

SCALE: NOTED
DATE: 06/27/2024
DWG NO. CHGL-450 SF-2024

SHEET No:
04 OF 08

## MULLION LOAD CAPACITY - PSF

| NOMINAL DIMS. | | ANCHORS TYPES | | | |
|---|---|---|---|---|---|
| WIDTH (W) | FRAME HEIGHT | 'A3' | 'AA3' | 'B3' | 'C3' |
| 24" | 78" | 63 | 63 | 63 | 63 |
| 30" | | 63 | 63 | 63 | 63 |
| 36" | | 63 | 63 | 63 | 63 |
| 42" | | 63 | 63 | 63 | 63 |
| 48" | | 63 | 63 | 63 | 63 |
| 54" | | 63 | 63 | 63 | 63 |
| 60" | | 63 | 63 | 63 | 63 |
| 66" | | 59.4 | 63 | 63 | 63 |
| 72" | | 54.5 | 63 | 63 | 63 |
| 24" | 84" | 63 | 63 | 63 | 63 |
| 30" | | 63 | 63 | 63 | 63 |
| 36" | | 63 | 63 | 63 | 63 |
| 42" | | 63 | 63 | 63 | 63 |
| 48" | | 63 | 63 | 63 | 63 |
| 54" | | 63 | 63 | 63 | 63 |
| 60" | | 60.7 | 63 | 63 | 63 |
| 66" | | 55.2 | 63 | 63 | 63 |
| 72" | | 50.6 | 60.6 | 63 | 63 |
| 24" | 90" | 63 | 63 | 63 | 63 |
| 30" | | 63 | 63 | 63 | 63 |
| 36" | | 63 | 63 | 63 | 63 |
| 42" | | 63 | 63 | 63 | 63 |
| 48" | | 63 | 63 | 63 | 63 |
| 54" | | 62.9 | 63 | 63 | 63 |
| 60" | | 56.6 | 63 | 63 | 63 |
| 66" | | 51.5 | 61.7 | 63 | 63 |
| 72" | | 47.2 | 56.5 | 63 | 63 |
| 24" | 96" | 63 | 63 | 63 | 63 |
| 30" | | 63 | 63 | 63 | 63 |
| 36" | | 63 | 63 | 63 | 63 |
| 42" | | 63 | 63 | 63 | 63 |
| 48" | | 63 | 63 | 63 | 63 |
| 54" | | 59 | 63 | 63 | 63 |
| 60" | | 53.1 | 63 | 63 | 63 |
| 66" | | 48.3 | 57.8 | 63 | 63 |
| 72" | | 44.3 | 53 | 63 | 63 |
| 24" | 102" | 63 | 63 | 63 | 63 |
| 30" | | 63 | 63 | 63 | 63 |
| 36" | | 63 | 63 | 63 | 63 |
| 42" | | 63 | 63 | 63 | 63 |
| 48" | | 62.5 | 63 | 63 | 63 |
| 54" | | 55.5 | 63 | 63 | 63 |
| 60" | | 50 | 59.9 | 63 | 63 |
| 66" | | 45.4 | 54.4 | 63 | 63 |
| 24" | 108" | 63 | 63 | 63 | 63 |
| 30" | | 63 | 63 | 63 | 63 |
| 36" | | 63 | 63 | 63 | 63 |
| 42" | | 63 | 63 | 63 | 63 |
| 48" | | 59 | 63 | 63 | 63 |
| 54" | | 52.4 | 62.8 | 63 | 63 |
| 60" | | 47.2 | 56.5 | 63 | 63 |

## MULLION LOAD CAPACITY - PSF

| NOMINAL DIMS. | | ANCHORS TYPES | | | |
|---|---|---|---|---|---|
| WIDTH (W) | FRAME HEIGHT | 'A3' | 'AA3' | 'B3' | 'C3' |
| 24" | 114" | 63 | 63 | 63 | 63 |
| 30" | | 63 | 63 | 63 | 63 |
| 36" | | 63 | 63 | 63 | 63 |
| 42" | | 63 | 63 | 63 | 63 |
| 48" | | 55.9 | 63 | 63 | 63 |
| 54" | | 49.7 | 59.5 | 63 | 63 |
| 60" | | 44.7 | 53.6 | 63 | 63 |
| 24" | 120" | 63 | 63 | 63 | 63 |
| 30" | | 63 | 63 | 63 | 63 |
| 36" | | 63 | 63 | 63 | 63 |
| 42" | | 60.7 | 63 | 63 | 63 |
| 48" | | 53.1 | 63 | 63 | 63 |
| 54" | | 47.2 | 56.5 | 63 | 63 |
| 24" | 126" | 63 | 63 | 63 | 63 |
| 30" | | 63 | 63 | 63 | 63 |
| 36" | | 63 | 63 | 63 | 63 |
| 42" | | 57.8 | 63 | 63 | 63 |
| 48" | | 50.6 | 60.6 | 63 | 63 |
| 54" | | 45 | 53.8 | 63 | 63 |
| 24" | 132" | 63 | 63 | 63 | 63 |
| 30" | | 63 | 63 | 63 | 63 |
| 36" | | 63 | 63 | 63 | 63 |
| 42" | | 55.2 | 63 | 63 | 63 |
| 48" | | 48.3 | 57.8 | 63 | 63 |
| 24" | 138" | 63 | 63 | 63 | 63 |
| 30" | | 63 | 63 | 63 | 63 |
| 36" | | 61.6 | 63 | 63 | 63 |
| 42" | | 52.8 | 63 | 63 | 63 |
| 48" | | 46.2 | 55.3 | 63 | 63 |
| 24" | 144" | 63 | 63 | 63 | 63 |
| 30" | | 63 | 63 | 63 | 63 |
| 36" | | 59 | 63 | 63 | 63 |
| 42" | | 50.6 | 60.6 | 63 | 63 |
| 48" | | 44.3 | 53 | 63 | 63 |

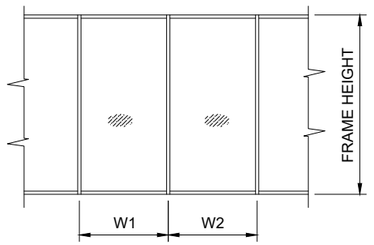


$$\text{WIDTH (W)} = \frac{W1 + W2}{2}$$

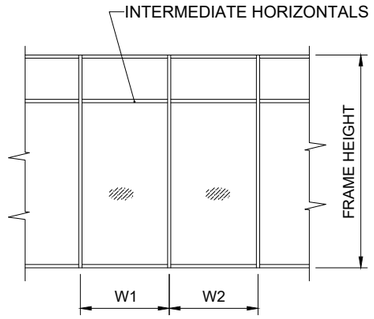


$$\text{WIDTH (W)} = \frac{W1 + W2}{2}$$

NOTE:
ALTERNATE ANCHOR TYPES/ CONDITIONS SHALL BE DESIGNED BY A FLORIDA LICENSED ENGINEER FOR PROJECT SPECIFIC DESIGN CRITERIA BASED ON SEALANT MANUFACTURERS' TECHNICAL DATA.

WOOD BUCKS AND METAL STRUCTURES, NOT BY CHAMPION GLASS, MUST SUPPORT LOADS IMPOSED BY GLAZING SYSTEM AND TRANSFER THEM TO THE BUILDING STRUCTURE. FRAME BITE INSIDE RECEPTORS MIN. $\frac{7}{16}$".

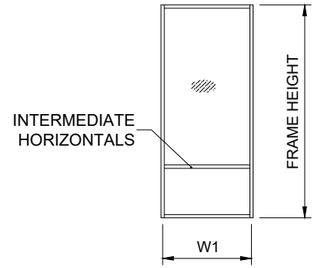


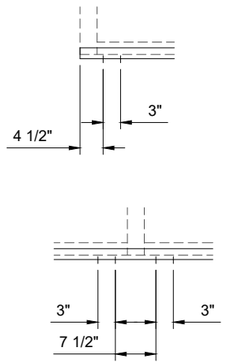


A2, B2, C2

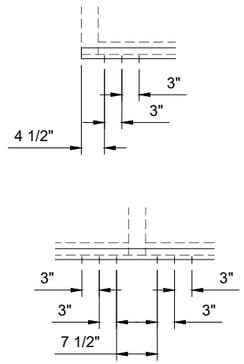


A3, B3, C3

## TYPICAL ANCHORS: SEE ELEV. FOR SPACING

TYPE 'A' 1/4" ITW TAPCONS OR DEWALT ULTRACON+
INTO 2BY WOOD BUCKS OR WOOD STRUCTURES
(NO. 2 SOUTHERN YELLOW PINE)
1-1/2" MIN. PENETRATION INTO WOOD

TYPE 'AA' 1/4" ITW TAPCONS OR DEWALT ULTRACON+
DIRECTLY INTO CBS (GROUT FILLED OR HOLLOW)
1-3/4" MIN. EMBEDMENT
OR

THRU 1BY WOOD BUCKS INTO CBS
1-1/4" MIN. EMBED INTO HOLLOW BLOCK
1-3/4" MIN. EMBED INTO GROUT FILLED BLOCK

TYPE 'B' 1/4" ITW TAPCONS OR DEWALT ULTRACON+
DIRECTLY INTO 3000 PSI MIN. CONCRETE
1-3/4" MIN. EMBED INTO CONC.

OR

THRU 1BY WOOD BUCKS INTO CONC.
1-3/4" MIN. EMBED INTO CONCRETE

TYPE 'C' #14 SMS OR 1/4" SELF DRILLING SCREWS
INTO METAL STRUCTURES (STEEL OR ALUMINUM)
MIN. (3) THREADS THROUGH METAL THICKNESS
STEEL : 18 GA MIN.
ALUMINUM : .080" THICK, 6063-T6 MIN.

TYPICAL ANCHOR EDGE DISTANCE
INTO CONCRETE AND MASONRY = 2-1/2" MIN.
INTO WOOD STRUCTURE = 1" MIN.
INTO METAL STRUCTURE = 1/2" MIN.

REVISIONS:
NO. | DATE: | DESCRIPTION:

ENGINEER:
STANTON ENGINEERING, INC.
2100 CORPORATE BLVD. NW, SUITE #115
BOCA RATON, FL 33431
561-208-0016
CERTIFICATE OF AUTHORIZATION #30003316
STATE OF FLORIDA
PROFESSIONAL ENGINEER
ROBERT J. STANTON, P.E. #69336


CHAMPION GLASS INC
4720 NW 15TH AVENUE, UNIT 4A,
FT. LAUDERDALE, FL. 33309
954-564-3435 · CHAMPION-GLASS.NET


PRODUCT:
"450 SERIES"
ALUM. STOREFRONT SYSTEM
(L.M.I. & S.M.I.)

PRODUCT APPROVAL #:
FL #46902.1

SCALE: NOTED
DATE: 06/27/2024
DWG NO. CHGL-450 SF-2024

NOTE:
SHIM SPACE AT HEAD AND SILL CAN BE UP TO 1/4" WITHOUT REQUIRING ADDITIONAL ENGINEERING.

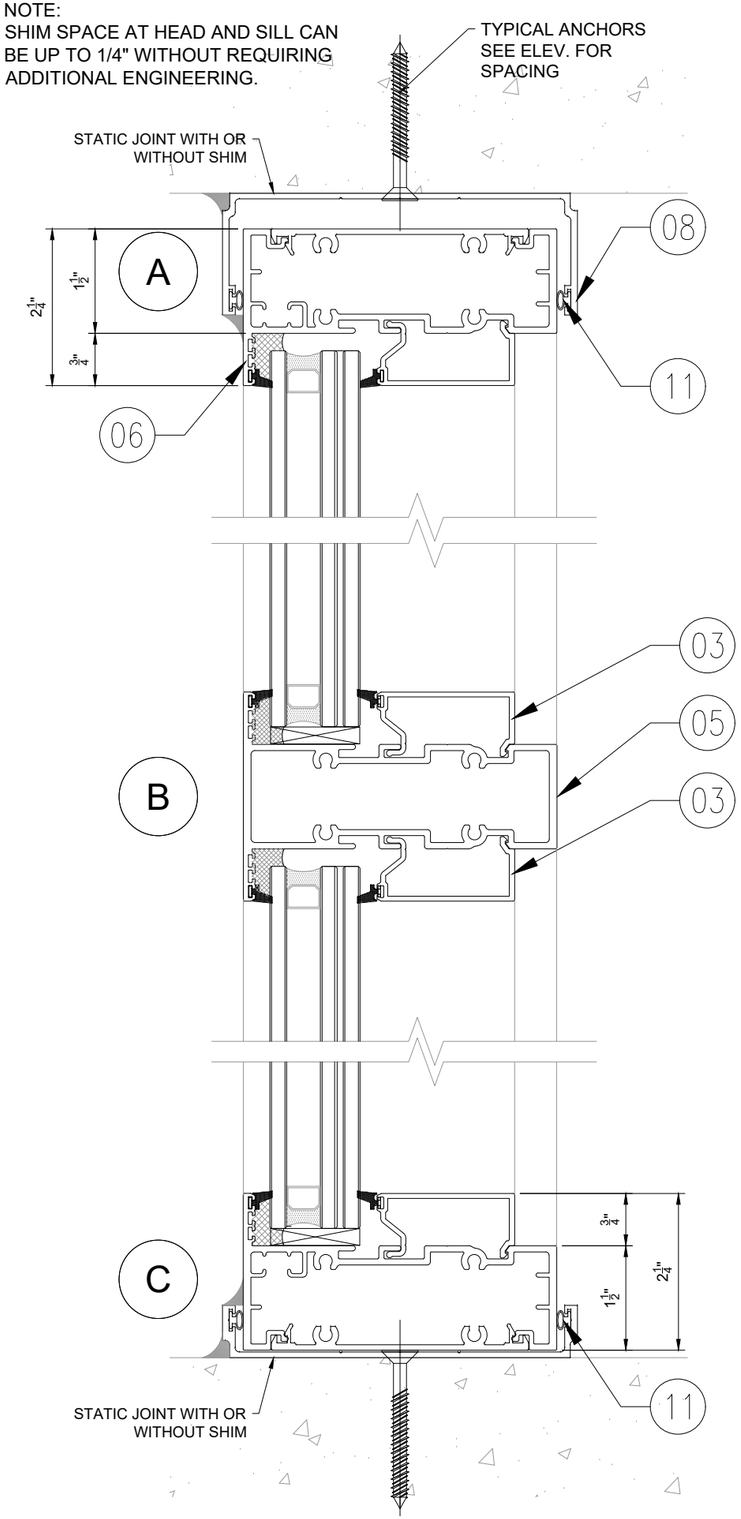


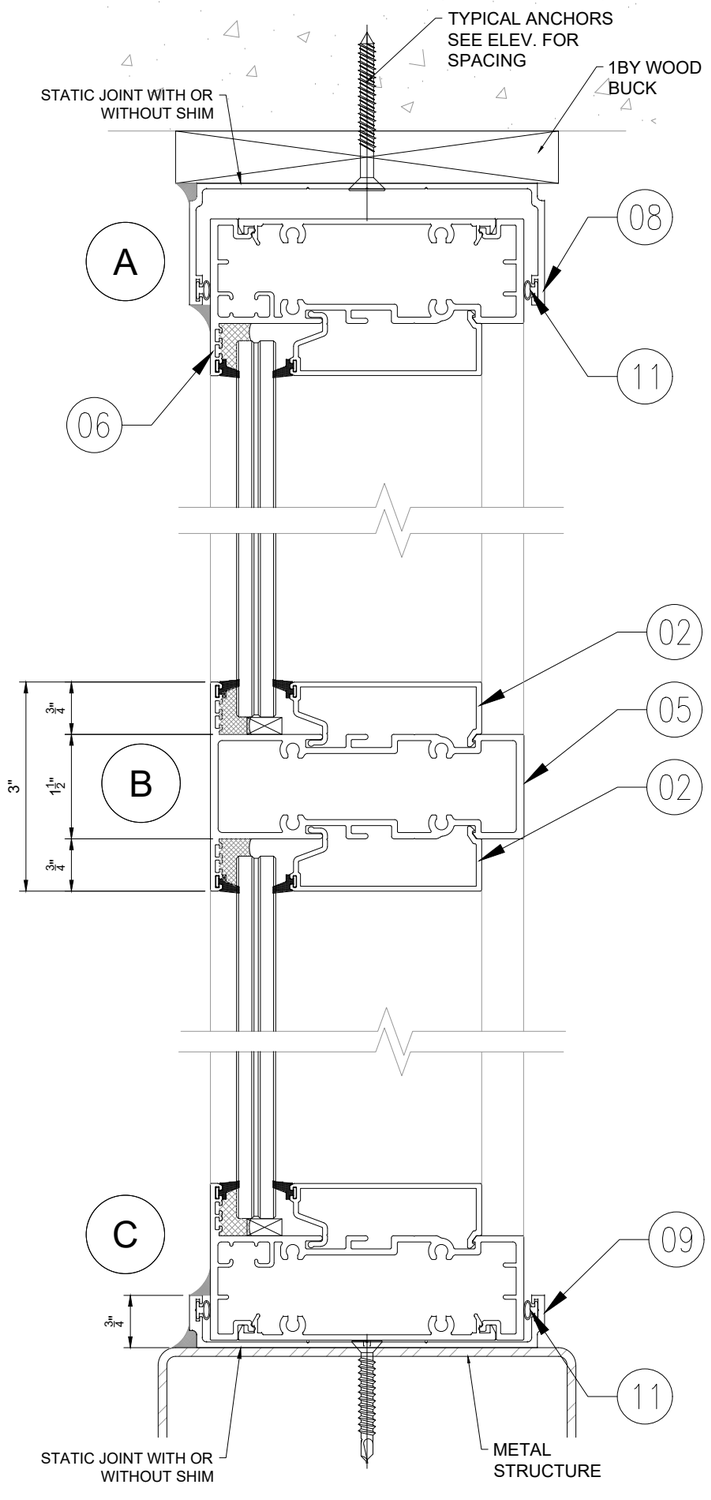


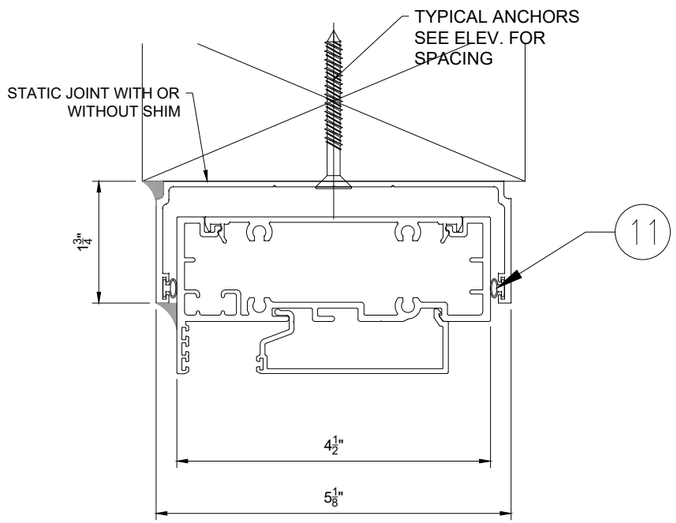


REVISIONS:

| NO. | DATE: | DESCRIPTION: |
|---|---|---|
| | | |

ENGINEER:
STANTON ENGINEERING, INC.
2100 W. CYPRESS CREEK ROAD, SUITE #115
FORT LAUDERDALE, FLORIDA 33309
PHONE: (954) 938-0016
FAX: (954) 938-0017
ROBERT D. STANTON
STATE OF FLORIDA
PROFESSIONAL ENGINEER
P.E. #69316

CHAMPION GLASS INC
4720 NW 15TH AVENUE, UNIT 4A,
FT. LAUDERDALE, FL. 33309
954-564-3435 · CHAMPION-GLASS.NET

PRODUCT:
"450 SERIES"
ALUM. STOREFRONT SYSTEM
(L.M.I. & S.M.I.)

PRODUCT APPROVAL #:
FL #46902.1

SCALE: NOTED
DATE: 06/27/2024
DWG NO. CHGL-450 SF-2024

SHEET No:
06 OF 08

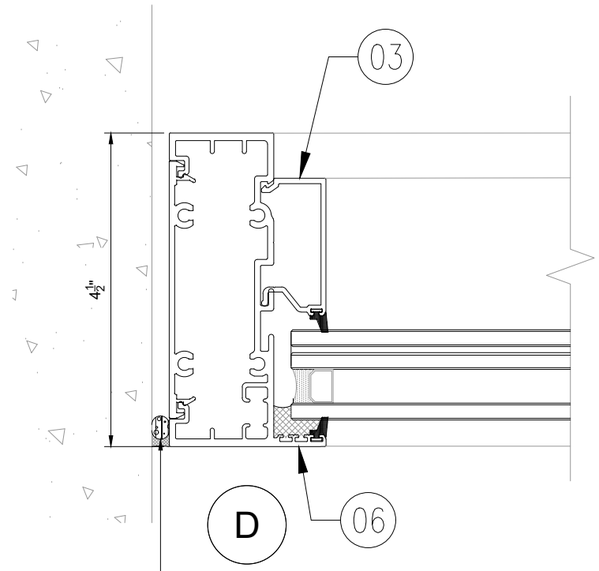


SILICONE SEALANT DOWSIL 790 OR EQUAL (SEE CHART)

NOTE:

ALTERNATE SEALANT SHALL BE DESIGNED BY A FLORIDA LICENSED ENGINEER FOR PROJECT SPECIFIC DESIGN CRITERIA BASED ON SEALANT MANUFACTURERS GUIDELINES.

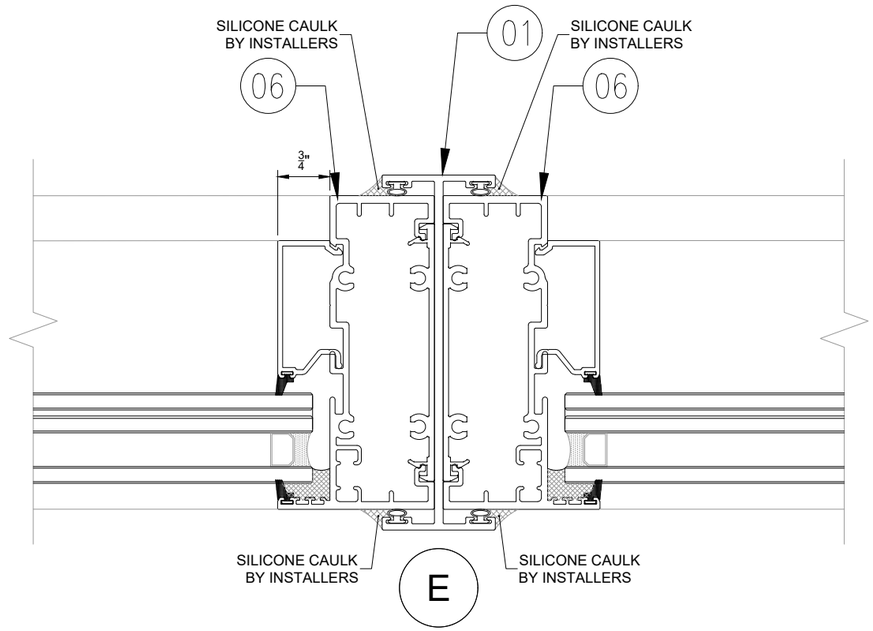


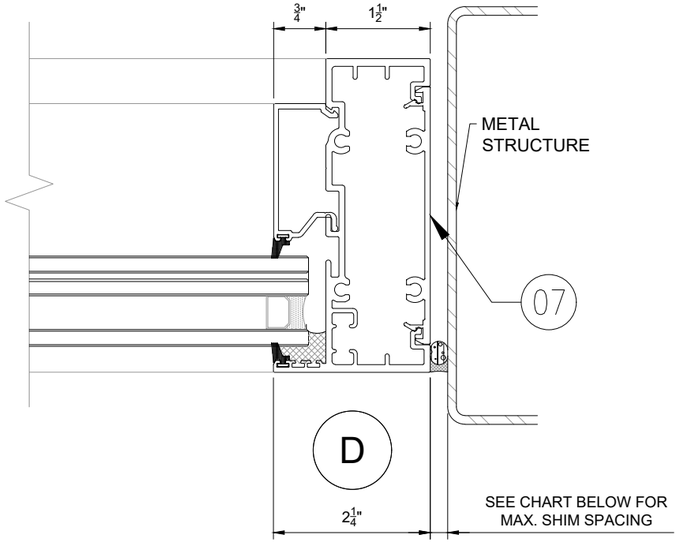


SEE CHART BELOW FOR MAX. SHIM SPACING

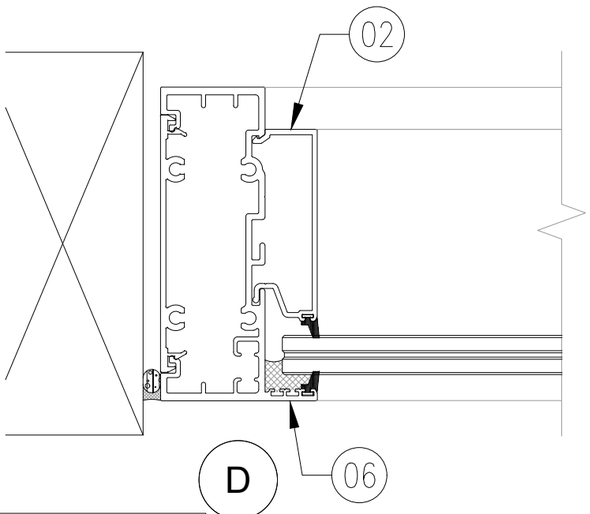


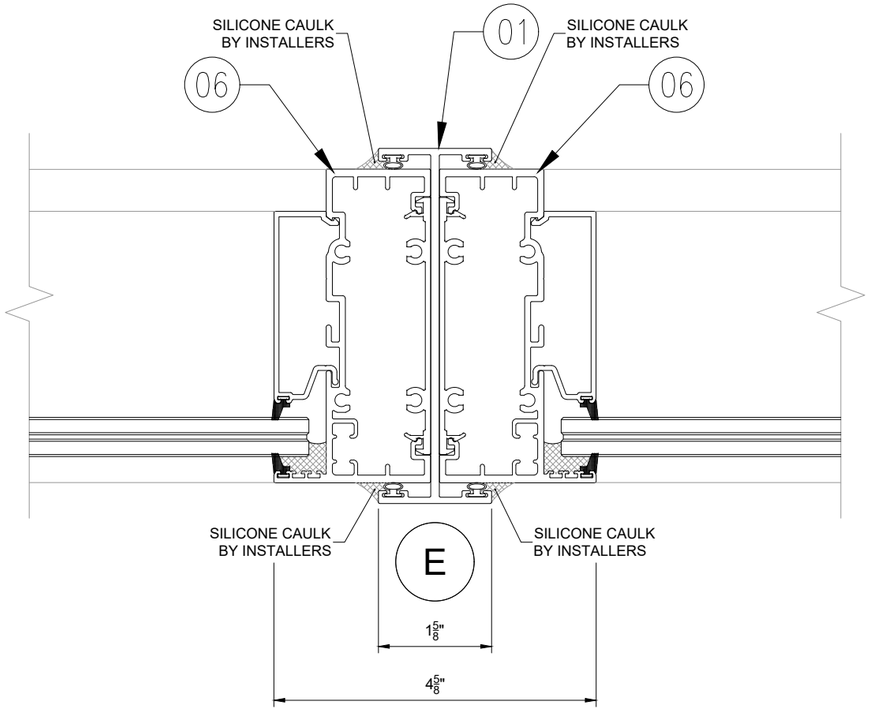


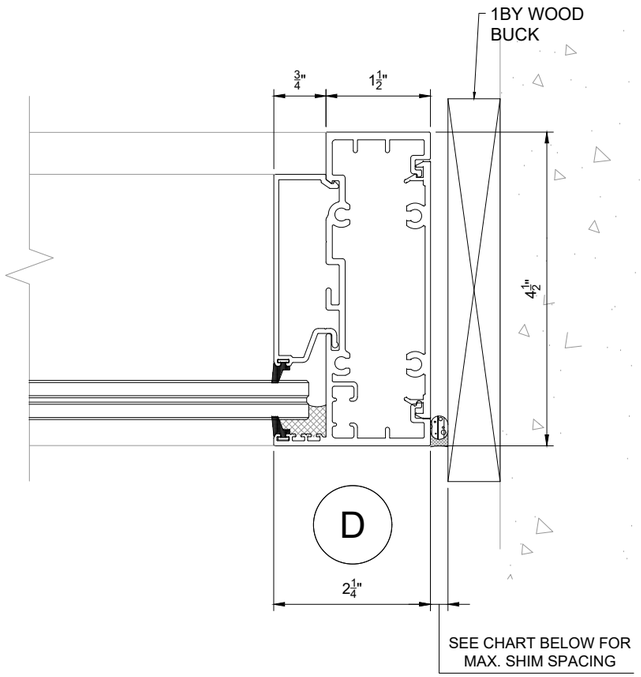


SEE CHART BELOW FOR MAX. SHIM SPACING

| MIN./MAX. SEALANT WIDTH | | |
|---|---|---|
| FRAME HEIGHT | MIN. | MAX. |
| 144" | 1/2" | 1" |
| 138" | 1/2" | 1" |
| 132" | 1/2" | 1" |
| 126" | 1/2" | 1" |
| 120" | 1/2" | 1" |
| 114" | 3/8" | 1" |
| 108" | 3/8" | 1" |
| 102" | 3/8" | 1" |
| 96" | 3/8" | 1" |
| 84" | 1/4" | 1" |
| 72" | 1/4" | 1" |

REVISIONS:

| NO. | DATE: | DESCRIPTION: |
|---|---|---|
| | | |

ENGINEER:
STANTON ENGINEERING, INC.
2100 CORPORATE BLVD. N.W. SUITE #115
BOCA RATON, FL. 33431
561-994-5816
CERTIFICATE OF AUTHORIZATION #30005316
ROBERT D. STANTON
STATE OF FLORIDA
PROFESSIONAL ENGINEER
P.E. #69316

CHAMPION GLASS INC
4720 NW 15TH AVENUE, UNIT 4A,
FT. LAUDERDALE, FL. 33309
954-564-3435 · CHAMPION-GLASS.NET

PRODUCT:
"450 SERIES"
ALUM. STOREFRONT SYSTEM
(L.M.I. & S.M.I.)

PRODUCT APPROVAL #:
FL #46902.1

SCALE: NOTED

DATE: 06/27/2024

DWG NO.: CHGL-450 SF-2024

SHEET No:
07 OF 08

# BILL OF MATERIALS

| NO. | NO. | DESCRIPTION | MATERIAL | MANUFACTURER |
|---|---|---|---|---|
| 01 | CHGL-25 | VERTICAL H MULLION | ALLOY 6063-T6 | CHAMPION GLASS |
| 02 | CHGL-27 | GLASS STOP FOR 9/16 GLASS | ALLOY 6063-T6 | CHAMPION GLASS |
| 03 | CHGL-28 | GLASS STOP FOR 1-5/16 GLASS | ALLOY 6063-T6 | CHAMPION GLASS |
| 04 | CHGL-29 | GLASS STOP FOR 1 GLASS | ALLOY 6063-T6 | CHAMPION GLASS |
| 05 | CHGL-30 | HORIZONTAL MULLION W/3 VINYL SLOTS | ALLOY 6063-T6 | CHAMPION GLASS |
| 05.1 | CHGL-30 | HORIZONTAL MULLION W/1 VINYL SLOT | ALLOY 6063-T6 | CHAMPION GLASS |
| 06 | CHGL-31 | HEAD/SILL/JAMB | ALLOY 6063-T6 | CHAMPION GLASS |
| 07 | CHGL-32 | SNAP-IN | ALLOY 6063-T6 | CHAMPION GLASS |
| 08 | CHGL-9 | HEAD RECEPTOR (PATENT # 11,414,914 B2) | ALLOY 6063-T6 | CHAMPION GLASS |
| 09 | CHGL-21 | SILL RECEPTOR (PATENT # 11,414,914 B2) | ALLOY 6063-T6 | CHAMPION GLASS |
| 10 | CHGL-G33 | GLAZING VINYL | SANTOPRENE_PROPOLENE | MELTPOINT |
| 11 | CHGL-G36 | RECEPTOR VINYL | TPV_PROPOLENE | MELTPOINT |
| 12 | CHGL-S34 | FABRICATION SCREWS | ST. STEEL | 12X1.5 |
| 13 | CHGL-SB35 | SETTING BLOCKS | TPV | .25 X 1.25 X 4 |
| 14 | - | 983 DOW CORNING | - | - |
| | | | | |

NOTE:
THE RECEPTORS AND INSTALLATION PROCESS IS COVERED UNDER THE PATENT #11,414,914 B2

REVISIONS:

| NO. | DATE: | DESCRIPTION: |
|---|---|---|
| 1 | | |
| 2 | | |
| 3 | | |
| 4 | | |
| 5 | | |

ENGINEER:
STANTON ENGINEERING, INC.
2101 VISTA PARKWAY, SUITE #115
WEST PALM BEACH, FLORIDA 33411
561-478-6068 FAX 561-478-6016
CERTIFICATE OF AUTHORIZATION #30005841
STATE OF FLORIDA
ROBERT B. STANTON
PROFESSIONAL ENGINEER
P.E. #69316

CHAMPION GLASS INC
4720 NW 15TH AVENUE, UNIT 4A,
FT. LAUDERDALE, FL. 33309
954-564-3435 · CHAMPION-GLASS.NET

PRODUCT:
"450 SERIES"
ALUM. STOREFRONT SYSTEM
(L.M.I. & S.M.I.)

PRODUCT APPROVAL #:
FL #46902.1

SCALE: NOTED

DATE: 06/27/2024

DWG NO.: CHGL-450 SF-2024

SHEET No.: 08 OF 08